
Eagle

Embedded Processing Unit



Overview

The Eagle is a rugged board-level embedded computer that features a 6-core Xeon-E processor, soldered down high-speed NVMe SSD storage, and error correcting RAM. It provides an ideal solution when high-performance computing is required in extreme environments.

The Eagle is based on Intel[®]'s 9th Generation Xeon-E processor which features 6 cores and Hyper-Threading. In addition the Eagle includes high-speed SSD storage (NVMe) and up to 32 GB of error-correcting RAM. This makes it ideal for high-performance embedded computing needs in defense, aerospace, medical, smart security, and energy applications.

On-board I/O includes two USB 3.1 ports, four USB 2.0 ports, RS-232/422/485 serial ports, 8254 timer/counters, I2C support, and 8 digital I/O lines.

The Eagle's high-performance comes with a compact 90×96 mm footprint. Its 37 mm height fits in most 1U enclosures.

On-board power conditioning supports nominal 12V input between 10V - 15VDC.

The Eagle, a member of the VersaLogic EPU product family, is designed and tested for full industrial temperature (-40° to +85°C) operation and meets MIL-STD-202H specifications for shock and vibration. It uses latching connectors to address cable detachment issues in hostile environments.

VersaLogic's 10+ year product life support ensures long-term availability. Long lifecycle products avoid expensive upgrades, redesigns, and migrations that come from shorter lifecycle products.

Highlights

- High-Performance Processor 6-core Xeon-E
- High-Speed On-board
 Storage
 128 Gb NVMe fast read/write
 SSD storage
- Error-Correcting Memory
 Up to 32 GB of ECC RAM



Features

1 High-Performance Video

Intel UHD Graphics P630 supports DirectX 12 and OpenGL 4.5, 4K hardware video acceleration with HEVC (10-bit), VP8, VP9, and MPEG2 encoding/decoding and VC-1 decoding. Two Mini DisplayPort outputs.

2 Network

Two Gigabit Ethernet (GbE) ports.

Storage

On-Board fast read/write bootable 128 GB NVMe SSD. Larger capacities available.

6 Gb/s SATA port supports bootable SATA hard drive. Dual-port option available.

4 Industrial I/O

Two USB 3.1 ports (4a) and four USB 2.0 ports (4b) support video cameras, keyboard, mouse, and other devices.

Two RS-232/422/485 serial ports (4c). Three 8254 timer/counters. I2C support (4d).

Digital I/O

Eight TTL I/O Lines 3.3V. Independently configurable.

6 On-board Power Conditioning

10V – 15VDC. input for standard 12V power sources.

Thermal Solution

Built-in heat plate supports direct attachment to a thermal bulkhead, or attachment to other thermal options (heat sink, heat pipe adaptor, etc).

Intel Xeon Processor (not shown)
Hex-core with 4.2 GHz turbo clock rate.

RAM (not shown)

Up to 32 GB ECC DDR4 RAM depending on model

Trusted Platform Module (not shown)

On-board TPM 2.0 security chip can lock out unauthorized hardware and software access.

Compact Size


90 x 96 mm


- Industrial Temperature Operation
 - -40° to +85°C operation for harsh environments.
- MIL-STD-202H

Qualified for high shock/vibration environments.

Software Support

Compatible with a variety of popular x86 operating systems including Windows, Linux, and Windows Server.





Modify Eagle to Your Exact Requirements

COTS modifications are available in quantities as low as 100 pieces.

- Conformal Coating
- Connector Changes
- I/O Changes
- Custom Testing
- Custom Labeling
- BGA Underfill
- BIOS Modifications
- Software and Drivers
- Revision Locks
- Custom Screening
- Storage Device Installation
- Software Pre-load
- Etc.



Specifications

General									
Board Size	90 x 96 x 37 mm (3.54 x 3.78 x 1.46"). PC104 format mounting points.								
Weight	476 grams (16.8 oz.)								
Processor	Xeon E-2276ML 12 MB Cache, Intel 64-bit instructions, Secure Key, Intel Trusted Execution Technology, Intel Enhanced SpeedStep® Technology, Intel Turbo Boost Technology, Intel Virtualization Technology 2.0, AES New Instructions, Intel VPro®.								
Battery	Connection for 3.0V RTC backup battery								
Power Requirements	Model			Idle	Averag	ge	Мах.		
(@ +12V) †	VL-EPU-512	0-E	DP-16X	4.2 W	26.1 V	٧	48.0 W		
	VL-EPU-512	VL-EPU-5120-EDP-32X			26.7 V	٧	49.2 W		
Input Voltage	10V – 15VDC (nominal 12VDC)								
System Reset and Hardware Monitors	All voltage rails monitored. Watchdog timer with programmable timeout. Push-button sleep, reset, and power.								
Regulatory Compliance	RoHS (EU 2015/863), Conflict Minerals compliant.								
Bus Expansion	None								
Environmental									
Thermal Management	Bolt-on heat plate standard. Optional heat sink, fan, and other thermal accessories available.								
Operating Temperature	Model	Нє	eat Plate**			Heat Sink + Fan			
	All models	-40	° to 185°C	-40° to +85°C -40° to -			to ±60°C		
	All models	70	10 +65 0		Ranges shown assume 90% CPU utilization. For detailed thermal information and exceptions the VL-EPU-5120 Reference Manual. ** Heat plate must be kept below 80°C				
	Ranges sho For detailed the VL-EPU	wn a ther	assume 90% mal informa 0 Reference	CPU utilization and ex Manual.					
Airflow Requirements	Ranges sho For detailed the VL-EPU	wn a ther -512 e mu	assume 90% mal informa 0 Reference	CPU utilization and ex Manual.					
	Ranges sho For detailed the VL-EPU- ** Heat plate	wn a ther -512 e mu	assume 90% mal informa 0 Reference	CPU utilization and ex Manual.					
Requirements	Ranges sho For detailed the VL-EPU- ** Heat plate 0.5 linear m.	wn a ther -512 e mu	assume 90% mal informa 0 Reference	o CPU utiliz tion and e: Manual. elow 80°C	xception				
Requirements Storage Temperature	Ranges sho For detailed the VL-EPU** Heat plate 0.5 linear m -40° to +85° Operating Storage	wn a ther -512 e mu /s.	assume 90% mal informa 0 Reference st be kept b To 4,570m To 12,000r	CPU utilizition and extended to the Manual. elow 80°C	xception) t.)	ns,	refer to		
Requirements Storage Temperature	Ranges sho For detailed the VL-EPU** Heat plate 0.5 linear m -40° to +85° Operating	wn a ther -512 e mu /s.	assume 90% mal informa 0 Reference st be kept b To 4,570m To 12,000r	CPU utilizition and extended to the Manual. elow 80°C	xception) t.)	ns,	refer to		
Requirements Storage Temperature Altitude* Vibration, Sinusoidal Sweep Vibration, Random	Ranges sho For detailed the VL-EPU** Heat plate 0.5 linear m. -40° to +85° Operating Storage MIL-STD-20 5.35g rms	wn a ther -512 e mu /s. C	To 4,570m To 12,000r nethod MIL-s	c CPU utilization and expension and expensio) t.) 04, Con	ns,	refer to on A: 2g tion A:		
Requirements Storage Temperature Altitude* Vibration, Sinusoidal Sweep	Ranges sho For detailed the VL-EPU ** Heat plate 0.5 linear m. -40° to +85° Operating Storage MIL-STD-20	wn a ther -512: mu /s. C	To 4,570m To 12,000r nethod MIL-s	c CPU utilization and expension and expensio) t.) 04, Con	ns,	refer to on A: 2g tion A:		
Requirements Storage Temperature Altitude* Vibration, Sinusoidal Sweep Vibration, Random	Ranges sho For detailed the VL-EPU- ** Heat plate 0.5 linear m. -40° to +85° Operating Storage MIL-STD-20 5.35g rms MIL-STD-20	wn a ther -512 e mu/s. C	To 4,570m To 12,000r nethod MIL-smethod MIL-	CPU utilization and example Manual. elow 80°C (15,000 ft. in (40,000 f STD-202-20 STD-202-2) t.) 04, Con 214, Co	ns,	refer to on A: 2g tion A:		

† Represents operation at +25°C and +12V supply running Windows 10 with DisplayPort display, GbE,
and USB keyboard/mouse. Average power computed as the mean value of Idle and Maximum power
specifications. Maximum power measured with 95% CPU utilization in Turbo mode.

- \Diamond Derate -1.1°C per 305m (1,000 ft.) above 2,300m (7,500 ft.)
- $^{\star}\,$ Extended altitude specifications available upon request
- ‡ TVS protected port (enhanced ESD protection)
- § Power pins on this port are overload protected
- ¥ Bootable storage device capability
- ¬ MIL-STD-202H shock and vibe levels are used to illustrate the extreme ruggedness of this product
 in general. Testing at higher levels and/or different types of shock or vibration methods can be
 accommodated per the specific requirements of the application. Contact VersaLogic Sales for further
 information.

Specifications are subject to change without notification. Intel and Core are trademarks of Intel Corp. All other trademarks are the property of their respective owners.

Memory	
System RAM	16 or 32 GB ECC DDR4 SDRAM
Video	
General	Integrated Intel UHD Graphics 630 supports DirectX 12 and OpenGL 4.5, Quick Sync Video, Clear Video HD Technology, 4K
Hardware Based Acceleration	Video acceleration with HEVC (10-bit), VP8, VP9, and MPEG2 encoding/decoding and VC-1 decoding
DisplayPort Interface §	Two Mini DisplayPort++ outputs. 24-bit. Up to 4096 x 2304 at 30 Hz. 4K support at 60 Hz. Supports DisplayPort and HDMI signaling (Video and Audio outputs).
Mass Storage	
Rotating/SSD Drive ¥	SATA 6 Gb/s port. Latching SATA connector. Optional dual port non-latching connector available.
Flash/SSD Drive ¥	Soldered-down 128 GB NVMe SSD. Supports Data at Rest security functions. Larger capacities available.
Network Interface	
Ethernet‡	Two AutoDetect 10BaseT/100BaseTX/1000BaseT ports. Latching connector. One port with network boot-option.
Device I/O	
USB ‡§	Two USB 3.1 / 2.0 ports. Four USB 2.0 host ports.
COM Interface ‡	Two RS-232/422/485 selectable. 16C550 compatible. 1 Mbps max.
Digital I/O	Eight TTL I/O Lines 3.3V. Independently configurable.
I2C	Single I2C interface
Counter / Timers	Three 8254 compatible Programmable Interval Timers (PITs).
0 - 11	
Software	
BIOS	UEFI based on Phoenix SecureCore Tiano™

ACPI 3.0. Support for S0, S3, S4, S5 states.

Compatible with most x86 operating systems including Windows, Linux, and Windows Server

Sleep Mode

Operating Systems





Product Data Sheet Embedded Processing Unit

Ordering Information

Call VersaLogic Sales at (503) 747-2261 for more information!

			Hyper-Threading /	CPU Clock /	Graphics	On-board		Operating	
Model	Processor	Cores	Threads	Turbo Speed	Core	Storage	Memory	Temp.†	Cooling
VL-EPU-5120EDP-16X	Xeon E-2276ML	6	Yes / 12	2.0 GHz / 4.2 GHz	UHD P630	128 GB NVMe SSD	16 GB ECC	-40° to +85°C	Heat Plate
VL-EPU-5120EDP-32X	Xeon E-2276ML	6	Yes / 12	2.0 GHz / 4.2 GHz	UHD P630	128 GB NVMe SSD	32 GB ECC	-40° to +85°C	Heat Plate

[†] Final operating temperature is dependent on the customer thermal solution

Accessories

Part Number	Description
Cable Kit	
VL-CKR-EAGLE	Eagle evaluation cable kit. Includes VL-CBR-4005, 0812, 1604, 0702, 2033, 1014, 0818, HDW-105 and 401.
VL-CBR-4005	System I/O paddleboard
VL-CBR-0812	12" 8 pin Nanofit to fork terminal, power cable
VL-CBR-0818	12" ATX 24-pin to 8-pin Molex Nano-Fit
VL-CBR-1604	Dual Ethernet cable, 16-pin Clik-Mate to 2 RJ-45 – rugged latching, 12"
VL-CBR-0702	SATA cable – rugged latching, 20"
VL-CBR-2033	Mini DisplayPort to HDMI Active Adapter
VL-CBR-1014	RS232 Dual channel cable 2xDsub (9-pin), Latching, 12"
VL-HDW-105	0.6" Standoff Package, metric thread
VL-HDW-401	Thermal compound paste for optional heat sink attachment
Cables and Adapter	s
VL-CBR-0203	2-pin Latching Battery Module, 6"
VL-CBR-2031	miniDisplayPort to miniDisplayPort, 36"
VL-CBR-2032	Mini DisplayPort to VGA Adapter
Thermal Options	
VL-HDW-424	Heat sink with fan
VL-HDW-425	Heat pipe adapter kit
Miscellaneous	
VL-PS-ATX12-300A	ATX development power supply (requires VL-CBR-0818)

Take the Risk out of Embedded Computing

Whether it's selecting the optimum solution for your application, providing expert support during development, or on-time delivery of defect-free products, VersaLogic is here to make sure your project goes smoothly from initial concept through the extended life of your program. Contact VersaLogic today to learn more.





Copyright © 2023 VersaLogic Corporation. All rights reserved. 10/25/23

